Transportation

Description

Industry

Enabling Success for the Transportation Industry

Enwage makes it easy to handle HR tasks, giving you more time to focus on what you do best – providing top-notch transportation services that keep your customers happy.

Overview

Software-Driven HCM Solutions for the Transportation Sector

In an industry where every mile counts, managing your workforce efficiently is crucial. Enwage is your all-in-one automated Human Capital Management (HCM) solution tailored specifically for the transportation sector. Whether you operate a logistics company, a freight service, or a public transit system, our platform simplifies every aspect of HR, from recruitment to compliance. Say goodbye to



Features

Key Features of Enwage for Transport Sector

Enwage isn't just software; it's a transformative experience for your business. Here's how we help:

Learn More

- Real-time data access for informed decision-making
- Automated compliance updates to keep you worry-free

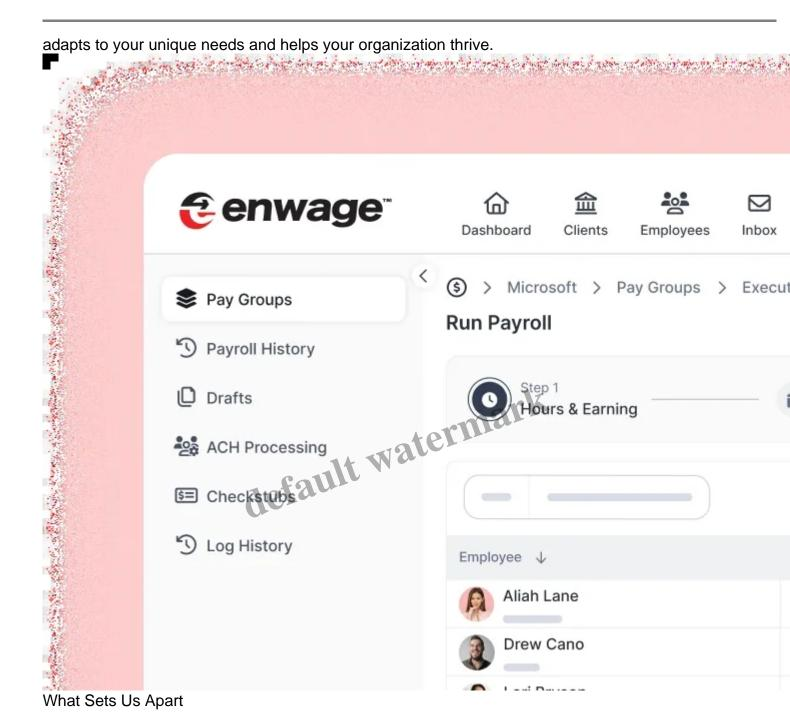
- Seamless integration with existing systems for a smooth transition
- Intuitive user interface designed for all experience levels
- Comprehensive analytics for smarter HR strategies

Experience Enwage Edge

Your Go-To Tool for Easy & Efficient Workforce Management

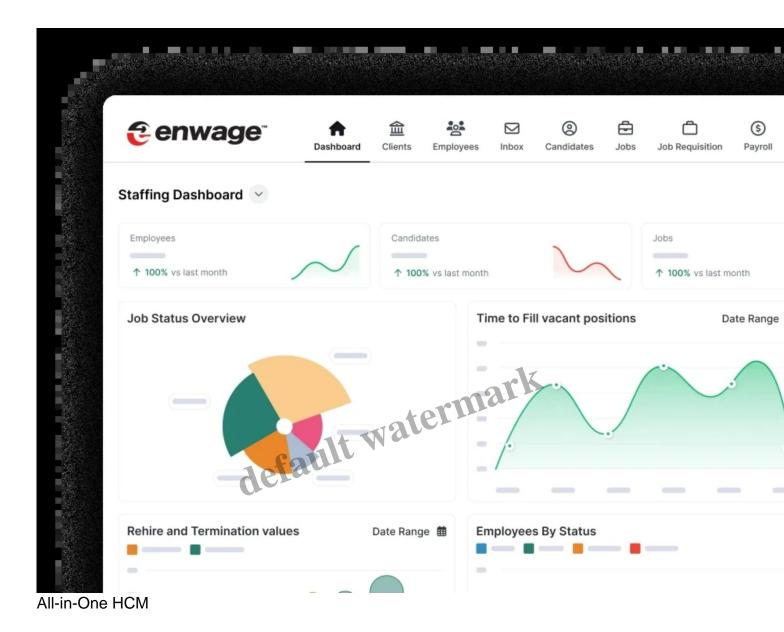
In the fast-paced transportation industry, efficiency is key. Enwage empowers you to manage your workforce with agility and confidence. Experience the benefits of an automated HCM solution that





We Care About Your Workforce Success

At Enwage, we make managing your workforce easier with a wide range of features. Our simple recruitment tools help you find great talent, and our fun training modules keep your team informed and compliant. Plus, our performance tracking helps create a culture of ongoing improvement. We're here to support you at every step!

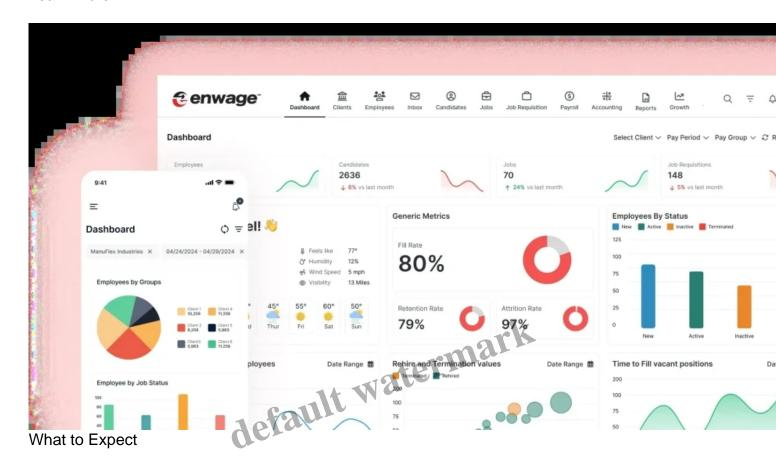


Why Enwage is Your HR Game Changer

Enwage transforms how you manage HR tasks, simplifying the complex. Focus on your core operations while we take care of the rest:

- Spend less time on HR and more on growing your business.
- Scale your operations easily with our adaptable solution.
- Get 24/7 support to tackle any challenges that arise.

Learn More



What We Do Best: Enwage's Key Focus Areas

From onboarding to payroll, Enwage covers every HR management aspect designed specifically for the transportation sector:

Safety

Stay compliant and keep your team safe with automated reports and alerts that take the guesswork out of safety management.

Learn More

Payroll

Make payday stress-free by simplifying payroll processing, ensuring your employees are paid accurately and on time, every time.

Learn More

Scheduling

Optimize your fleet's performance with efficient scheduling tools that help you manage routes and shifts with ease.

Learn More

Analytics

Unlock the power of data-driven insights to boost your operational efficiency and make smarter business decisions.

Learn More

Something on Your Mind? Let Us Help!

Whether it's a question or a quick fix, our team's ready to assist you with the right solution, right now. Click the contact button and let's have it addressed.

Contact Us

default Frequently asked questions

Find the answers to some of the common questions.

What is Enwage and how can it benefit my transportation business?

Enwage is an all-in-one HCM solution that automates HR processes, allowing transportation businesses to manage recruitment, payroll, compliance, and training with ease. Its user-friendly interface and powerful analytics help streamline operations, making it an essential tool for success.

How does Enwage ensure compliance with transportation regulations?

Enwage keeps you informed with real-time compliance updates and automated alerts, ensuring your organization meets industry regulations effortlessly. This way, you can focus on your operations without the worry of regulatory issues.

Can Enwage integrate with my existing systems?

Absolutely! Enwage is designed for seamless integration with various software systems, allowing for a smooth transition and minimal disruption to your operations.

Is Enwage suitable for businesses of all sizes?

Yes! Whether you're a small logistics startup or a large transportation company, Enwage scales to meet your needs, providing the tools necessary for any business size.

What kind of support can I expect from Enwage?

Enwage offers 24/7 customer support, ensuring that any issues you encounter are addressed promptly. Our dedicated team is always available to help you navigate the software and maximize its potential.

Enwage is an all-in-one HCM solution that automates HR processes, allowing transportation businesses to manage recruitment, payroll, compliance, and training with ease. Its user-friendly interface and powerful analytics help streamline operations, making it an essential tool for success. Enwage keeps you informed with real-time compliance updates and automated alerts, ensuring your organization meets industry regulations effortlessly. This way, you can focus on your operations without the worry of regulatory issues. Absolutely! Enwage is designed for seamless integration with various software systems, allowing for a smooth transition and minimal disruption to your operations. Yes! Whether you're a small logistics startup or a large transportation company, Enwage scales to meet your needs, providing the tools necessary for any business size. Enwage offers 24/7 customer support, ensuring that any issues you encounter are addressed promptly. Our dedicated team is always available to help you navigate the software and maximize its potential.

Need Help? We're Here to Help!

Our support team is just a message away. Whether you have questions or need assistance, we're here to ensure your Enwage experience is smooth and hassle-free.

Contact Support Team

Date Created September 25, 2024 Author admin enwage add